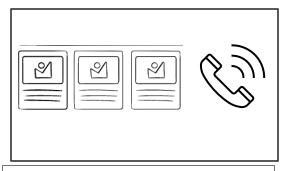
STORYBOARD

Storyboards are usually used for videos and movies but need not be. It is a powerful tool that tells you the entire 'story' of your product or service bit by bit. It also allows you to see potential flaws or 'ok, we want this but how can we do it' situations right away, well before even the testing phase. This then allows you to either address it, or rethink thing

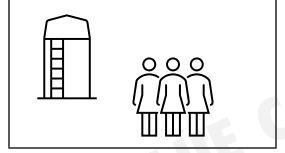
EXAMPLE

This storyboard is for a 3-day incubator/accelerator program for women entrepreneurs which could be online or in-person. Let us call the organization ASR


(We have focused on a socially innovative / beneficial service as we see this sector sorely lacking in advice and tools; Quiet Value Consulting caters to clients across the board and it is our firm belief that human-centric products and services should all be approached the same way, irrespective of their business model.



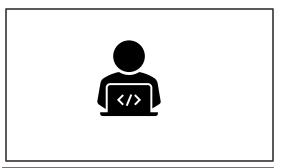
Website detailing program, content, eligibility, cost, payment etc. Information available via phone too.



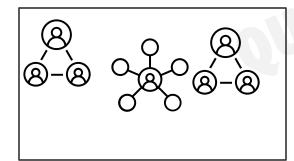
Women show up on appointed day /s



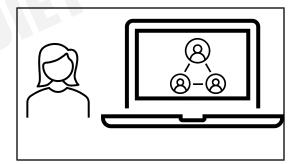
Incubator sessions rolled out



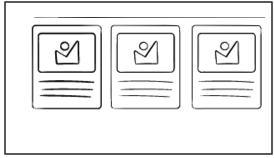
Those signing up for online sessions log in at appointed time/s to see live-streaming



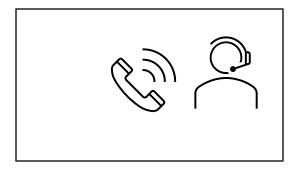
Networking sessions at the end of each day



Virtual networking for those taking it online



Comprehensive 'Resources' section on ASR's website to continue support



Attendees can also schedule conversations/ mentoring sessions with experts

STORYBOARD

STORYBOARD WORKSHEET 1 of 2

Use this template to create a storyboard of your product / service. This gives an entire snapshot of what it will look like. (See example on previous page to give you a better idea). Print as many a you want, but DO NOT EXCEED 22–25 BLOCKS; YOU LOSE CONTINUITY AFTER THAT!!

(By now, it will have changed a little (or	rethought) given that you have more kn	owledge of what you need to turn your id	ea into reality.)

STORYBOARD STORYBOARD WORKSHEET 2 of 2	Use this template to create a storyboard of your product / service. This gives an entire snapshot of what it will look like. (See example on previous page to give you a better idea). Print as many a you want, but DO NOT EXCEED 22–25 BLOCKS; YOU LOSE CONTINUITY AFTER THAT!!

cover your entire storyboard	ribble, sketch, doodle or use words to jot down their	thoughts. Thirt chough template sheets to